


Get Smart with B2B International Payments

Sending cross-border payments through banks can greatly increase costs of accounts payable. There is a better way!



Going with the Cash Flow

B2B International Payments are growing exponentially as SMBs and Mid-Market companies are taking advantage of the lower cost of goods and services abroad.



2018: \$127 Trillion 2022: \$218 Trillion

Goldman Sachs & Juniper Research

The House That Old Banks Built


it's their only option, especially for large international transfers. Here's what you get and what you don't when paying through banks:

Banks handle 95% of cross-border payments because businesses often think

- Goldman Sachs

rates up to 5%

Marked up exchange



on average \$40-\$50

Hefty transaction fees:

by intermediary banks

Additional cuts taken



their bank

No payment sync with

accounting software

on the receiver from

Extra costs placed

Hard to track the

payment status

No bill or payment

approval workflow



Difficult to calculate conversion rates

No immediate acknowledgment of how

much supplier receives



 FX and transfer fees for banks based on the 01/23/19 published amounts

long to make

Payments take too



Way To Send Money Get more with Bill.com B2B International Payments. Save more than 50% compared to banks and other payment platforms and make International Payments as easy as domestic ones.



Lower costs






Efficiencies: save up to

75% of the time to make

Greater control with real-time visibility to track payment status

AP payments abroad



Automatically sync

multiple currencies and

USD directly to your

accounting software

Pay in local currencies with easy-to-use

multi-currency support

Automated syncing between bank, accounting and Bill.com entries (only enter data once)

Learn more

Bill com